
# **COMPASS GUIDE:**

# How to Plan Your Research Project



## Dr Sandra Mandic, PhD, PMP

AGILE Research Ltd.



Compass Guide Research Training By AGILE Research Ltd.

Copyright © 2024 Sandra Mandic. All Rights Reserved.

#### To my wonderful family – husband Philip McKague and children Adriana and Oliver McKague – for being my Dream Team!

AGILE Research Ltd., 3/43 Cooper Street, Karori, Wellington, 6012, New Zealand

Copyright © 2024 Sandra Mandic. All Rights Reserved. Sandra Mandic asserts her right to be identified as author of this work in accordance with the Copyright Act 1994.

Title: Compass Guide: How to Plan Your Research Project. (First Edition) Author: Sandra Mandic Publisher: AGILE Research Ltd., Wellington, New Zealand Publication date: July 2024

Citation: Sandra Mandic. (2024) Compass Guide: How to Plan Your Research Project. (First Edition) AGILE Research Ltd., Wellington ISBN: 978-0-473-71223-5 (PDF) ISBN: 978-0-473-71222-8 (paperback)

This book is available for purchase from the AGILE Research Ltd. website: <u>https://agileresearch.nz/</u>.

All rights reserved. No part of this book may be reprinted, reproduced, transmitted, shared with others, or utilised in any form or by any electronic, mechanical, or other means, now known or hereafter invented, including photocopying, microfilming, and recording, or any information storage or retrieval system without written permission from the publisher.

For permission to print, photocopy or use material electronically from this work, please contact the publisher AGILE Research Ltd. (<u>https://agileresearch.nz/;</u> email: <u>agile.research.nz@gmail.com</u>).

AGILE Research Ltd. has no responsibility for the persistence or accuracy of URLs for external or third-party internet websites referred to in this publication, guarantee that any content on such websites is, or will remain, accurate or appropriate. Any factual information given in this work is correct at the time of publication, but AGILE Research Ltd. does not guarantee the accuracy of such information thereafter.

No artificial intelligence (AI) tools were used in creation of the content of this publication.

### Part 4: Plan Project Timeline

Many factors influence how long a research project will take. Relevant factors include time required for tasks related to setting up and managing a project team, different aspects of project planning, management of project implementation (including data collection, if applicable), data processing and analysis, and time required to prepare and deliver planned research outputs.

When planning a project timeline for your project, consider project objectives, research procedures and deliverables, as well as time required for each project component (if such information is available) and for the entire project.

Take into account the time required for managing the project team and dealing with the project risks, including unknown risks that may come up during the project.

Create milestones for your project. Project milestones represent specific stages or events within the project that could be used to track and evaluate project progress towards its completion. Project milestones should be specific, measurable, achievable, relevant and time-bound. Include milestones for specific components of the project (for example, for participant recruitment, data collection and preparation of research outputs). Keep in mind that research project tasks – especially data collection and preparation of research outputs – often take longer than initially anticipated. Plan your project timeline accordingly.

If your research project has specific time constraints (such as deadlines for finishing a degree or a timeline imposed by management or a research funding body), set your project finish date and work backwards to develop your project timeline.

Discuss your project timeline with someone more experienced (for example, your manager or research supervisor) to check and verify it.

Most research projects involve and require work on multiple project components – and therefore multiple milestones – at the same time. Although some milestones would need to be reached before subsequent stages of the project could proceed (for example, required ethical approval needs to be obtained before starting the recruitment of research participants and data collection), work on many other project components could – and would need to – occur simultaneously.





Copyright © 2023 Sandra Mandic. All Rights Reserved.

#### How to Develop a Project Timeline

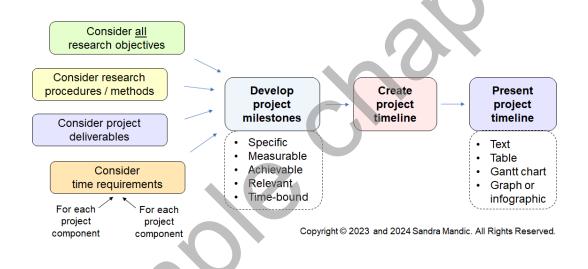
Start planning your project timeline by keeping in mind your project end date and working backwards. Allow enough time in your project plan for checking and reviews.

Then consider project objectives, research procedures and planned deliverables. Estimate the time required for completing each project component and for the entire project.

Next, create project milestones. Make your project milestones specific, measurable, achievable, relevant and time bound. See examples of generic research project milestones for a student research project presented in the infographic on this page. Create your project timeline based on the project milestones, estimated time requirements for each project component and the project end date. Keep in mind that research always takes longer than anticipated.

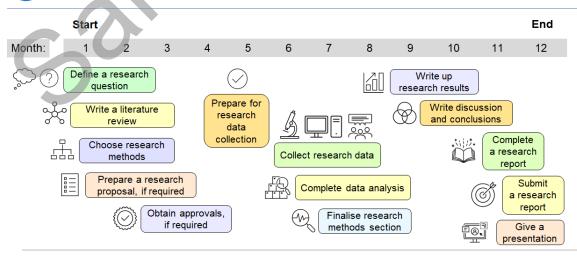
Present your project timeline using text, a table or a graph. Tables and graphs are particularly helpful for presenting timelines for projects with multiple milestones and/or overlapping periods for working towards different milestones.

Check out examples of research project milestones and timeline presented on this and the next page.



EXAMPLE

Milestones and Timeline for a 1-year Student Research Project



Note: This is not a complete list and <u>not</u> all of these milestones will be relevant for each student research project. Copyright © 2024 Sandra Mandic. All Rights Reserved.

# Research Project Planning Template Part #4: Plan Your Project Timeline

Project title:						
Project Timeline						
Project start date:	Project end date:					

Project milestones				
When planning your project milestones, keep in mind your research objectives, planned research procedures and deliverables. Plan project milestones to be specific, measurable, achievable, relevant and time-bound.				
Month / Year	Milestone	Relevant research objective(s)		

Copyright © 2023 Sandra Mandic. All Rights Reserved.

#### Example Project: "Residents' Opinions about Road Safety"

Project Timeline					
Project start date:	October 2024		Project end date:	September 2025	

Project Milestones						
Month and Year	Milestone	Project objective				
Oct 2024	Prepare research proposal / project brief	1, 2, 3				
Nov-Dec 2024	Obtain required organisational approvals and funding	1, 2, 3				
Jan-Feb 2025	Design and set up the online survey	1, 2, 3				
Mar-Apr 2025	Recruit survey participants and collect survey data	1, 2, 3				
May-Jun 2025	Process and analyse survey data	1, 2, 3				
Jun-Jul 2025	Prepare a research report summarising survey findings	1, 2, 3				
Aug 2025	Publish the research report on the Council's website	1, 2, 3				
Aug-Sep 2025	Present research findings to stakeholders	1, 2, 3				

Copyright © 2024 Sandra Mandic. All Rights Reserved.



## **Compass Guide Research Training Resources**

By AGILE Research Ltd.

How to Navigate the Research Process How to Plan and Manage Research Projects **Compass Guide for Compass Guide: Compass Guide Compass Guide Postgraduate Students** How to Plan Your for Research Project for Beginners (and Their Supervisors) **Research Project** Management COMPASS GUIDE COMPASS GUIDE for COMPASS GI From Research Questions How to Plan **Research Project** How to Navigate Your Research Journey to Research Reports and Presentations Management Your Research Project Collector (Data) Com The AGILE Research Free short research training videos based on **YouTube Channel** the content covered in the Compass Guide books Available from Compass Guide the AGILE Research Ltd. website: Research Training https://agileresearch.nz/ By AGILE Research Ltd.

Created by Dr Sandra Mandic, PhD, PMP

Copyright © 2024 Sandra Mandic. All Rights Reserved.

Citation: Sandra Mandic. (2024) Compass Guide: How to Plan Your Research Project. (First Edition) AGILE Research Ltd., Wellington

International Standard Book Number (ISBN): 978-0-473-71223-5 (PDF); 978-0-473-71222-8 (paperback) This book is available for purchase from the AGILE Research Ltd. website: https://agileresearch.nz/